

UPDATE ON PROJECTS

EGNRET 56 meeting, 06th April 2022

Advancing Free Trade for Asia-Pacific **Prosperity**



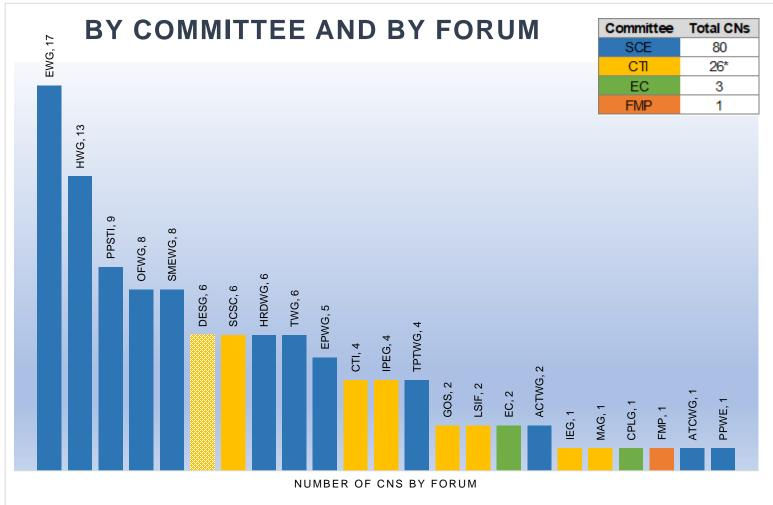
Project Session Results, 2021 PS 2, 2021 and Consolidated Outcomes

Project Session 2, 2021			
Number of Concept Notes submitted	74		
Number of Concept Notes approved in-principle by BMC			
Approval rate (# of Concept Notes submitted vs # approved)	84%		

2021 Consolidated Figures (both Project Sessions)			
Number of Concept Notes submitted	139		
Number of Concept Notes approved in-principle by BMC	110		



Breakdown of Concept Notes Funded in 2021 Project Sessions 1 and 2, 2021



-	NI		
Forum	Number		
	of CNs		
EWG	17		
HWG	13		
PPSTI	9		
OFWG	8		
SMEWG	8		
DESG	6		
HRDWG	6		
SCSC	6		
TWG	6		
EPWG	5		
CTI	4		
IPEG	4		
TPTWG	4		
ACTWG	2		
EC	2		
GOS	2		
LSIF	4 2 2 2 2 2		
ATCWG			
CPLG	1		
FMP	1		
IEG	1		
MAG	1		
PPWE	1		



*Including DESG projects as related to e-commerce and digital trade

Project Session 1, 2022 Dates

Key Dates for Project Session 1, 2022			
Internal Submission	10	Submit Concept Note to Program Director (PD) by this	
Deadline for Concept	March	date (some PDs may set earlier dates)	
Notes		Minimum co-sponsors agreed by this deadline	
		Endorsement of Concept Notes commences	
Final Submission	31	PDs submit endorsed Concept Notes to PMU by this	
Deadline	March	date	
		Responsible APEC Fora assess eligibility and score	
		Concept Notes (early Apr)	
		BMC makes final in-principle approvals (late Apr to	
		early May)	
Concept Note Selection	9 May	POs receive advice of outcome	
Outcome		Successful POs commence preparation of their Project	
		Proposal	
Submit Project	6 June	Must submit to Secretariat by this date	
Proposal			
BMC Approval of	July-	Final BMC approval (subject to forum endorsement	
Project Proposals	Sept	and quality assessment by the Secretariat)	



Project Session 1, 2022 Concept Notes (CNs) endorsed by EWG

Serial No.	Fund Account	Amount Sought from APEC (USD)	Total Project Value (USD)	Project Title	Proposing Economy (ies)	Co-Sponsoring Economies (confirmed)
EWG 01	EELCER	100,000		APEC Workshop on Sharing Experiences In Developing Minimum Energy Performance Standards (MEP) To Reduce Electricity Consumption In Industrial Production	Viet Nam	Australia; Hong Kong, China; Japan; New Zealand; Chinese Taipei; The US
EWG 02	EELCER	100,000		Routes for integrating the Energy and Transport Sectors for Sustainable Urban Mobility	The US	Australia; Chile; Chinese Taipei; Hong Kong, China; Viet Nam
EWG 03	EELCER	89,000		Regulatory/market settings to support greater electrical energy storage development for sustainable & socially responsible electricity sector CO2 emissions reductions in APEC economies	Australia	New Zealand; The US; Hong Kong, China; Chinese Taipei; Japan; Viet Nam
EWG 04	EELCER	100,000		Data Driven Carbon Neutral Disaster Resilient Cities	China	Australia; Chile; Hong Kong, China; Indonesia; Japan; The Philippines; Singapore; Thailand
EWG 05	EELCER	91,442		Promoting Energy Modelling in APEC Region	Hong Kong, China	China; Australia; Singapore; Japan; The US; Viet Nam
SCSC	EELCER	99,306		Reaction to COVID-19: Strengthening Quality Infrastructure for Energy Efficiency of Lighting Products in Buildings in the APEC region (Initial Workshop)	Indonesia	Korea, Chinese Taipei, Thailand, Australia



Project Session 1, 2022 Available Project Funds

Project Fund	Amounts in US\$
General Project Account (GPA)	\$ 1,170,000
TILF & Investment Liberalisation and Facilitation Account (TILF)	\$ 721,598
ASF Support Fund (ASF) General Fund	\$ 1, 466,912
ASF Sub-Funds	
Human Security	\$ 729,233
Energy Efficiency and Low Carbon and Energy Resiliency Measures (EELCER)	\$ 682,696
Supply Chain Connectivity (SCC)	\$ 596,265
Free Trade Area of the Asia-Pacific and Global Value Chains (FTAAP and GVCs)	\$ 736,405
Innovative Development, Economic Reform and Growth (IERG)	\$ 572,152
Connectivity	\$ 755,887
Micro, Small and Medium Enterprises (MSMEs)	\$ 109,765
Women and the Economy	\$ 350,400
Economic Development in Remote Areas (EDRA)	\$ 238,037
Digital Innovation	\$ 1,080,195
Marine Debris Management and Innovation (MDMI)	\$ 315,805
Strengthening Economic and Legal Infrastructure (SELI)	\$ 600,000
APEC Cooperation on Combatting COVID-19 and Economic Recovery (CCER)	\$ 531,160
Enhanced APEC Agenda for Structural Reform (EAASR)	\$ 448,196
Total Amount Available (GPA +TILF +ASF Sub-Funds)	\$ 11,104,709



Longer-Term Evaluation of APEC Projects (LTEAP)



Longer-Term Evaluation of APEC Projects (LTEAP)

2021 LTEAP Survey

assesses the relevance, effectiveness, sustainability and efficiency of APEC projects 6-12 months after the projects are completed

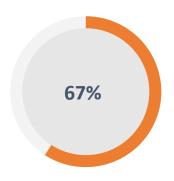




Longer-Term Evaluation of APEC Projects (LTEAP) Key results − Improved from 2020 ✓



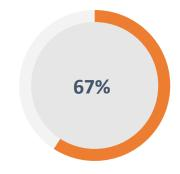
Project Participants:



rated project theme or issue as a 'top' or 'important' priority for their organisation or economy



applied learning and resources from the project in their workplace



shared the lessons. information and resources from the project, with their colleagues

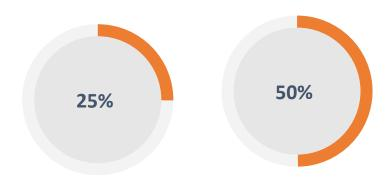


reported that changes in policies or practices had occurred in their economies as a result of their participation



Longer-Term Evaluation of APEC Projects (LTEAP) Key results – Requiring Attention ×

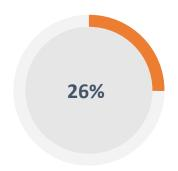
Project Participants:



rated the project theme or issue as being of little or no relevance to their work

reported that no changes in policies or practices had occurred as a result of their participation in the project

Project Overseers:



reported that projects implemented were part of a series, or built on previous projects most were 'one off' projects



Longer-Term Evaluation of APEC Projects (LTEAP) Key Areas for Improvement

The 2021 LTEAP returned similar trends and results to the previous three years.

The 3 key areas for improvement in APEC projects remain:



More effective targeting of project participants

Identify participants with the 'right' skills profile, role in organisation



Greater application of project learning by participants at 'home'

Promote improvements to policies and practices in APEC economies



Increased participation rates

Maximize capacity building outcomes



Project Completion Reports

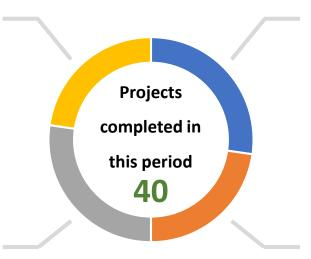


Project Completion Reports Annual Project Data (Sep 2020-Oct 2021)

US\$3.92m

total allocated APEC funding

48% of this was spent



38% fewer projects

than in 2020

a result of delays and extensions due to travel restrictions imposed by COVID

TOP 3

priorities targeted in projects

Inclusive Growth (50%)

Digital Economy (40%)

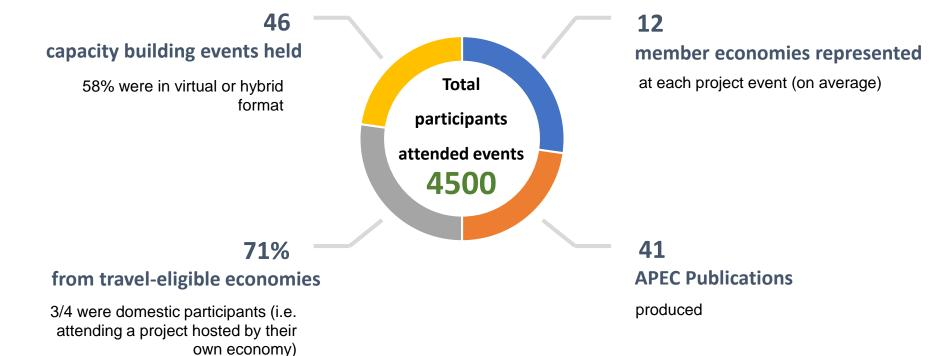
Sustainable Growth (30%)

50% delivered by developing APEC economies

20 projects completed



Project Completion Reports Annual Project Data (Sep 2020-Oct 2021)

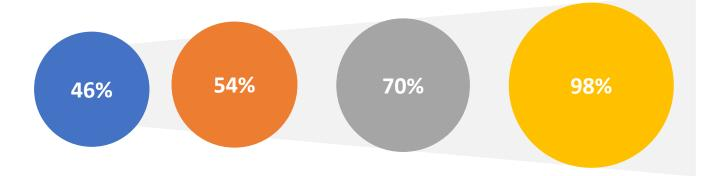




Project Completion Reports

Annual Project Data (Sep 2020-Oct 2021)





of total speakers were female 31% increase from previous year

of total participants were female the first time females outnumber male participants POs set targets for female participation of 30% or more Nearly half achieved targets POs reported genderdisaggregated data



Project Resources

Visit the updated **PO Toolkit** page on the APEC website: https://www.apec.org/Projects/Forms-and-Resources

Visit the updated **Project Quality – Training and Guidance** page: https://www.apec.org/Projects/Project-Quality-Training-and-Guidance

Note that the Guidebook on APEC Projects was updated in September 2021. <u>Download Edition 16 on the website for the current policies</u>



